

NetSuite - ZATCA

Electronic E-Invoice integrated with ZATCA



Obligation

The new norm will affect resident taxpayers in KSA and will apply to B2B, B2G and B2C transactions for NetSuite.



Invoice Format


Companies will be able to issue electronic invoices UBL- XML o PDF with embedded XML.



Print Format

Printed B2B electronic invoices will include a QR code that final recipients will be able to use to verify the authenticity of invoices.





NetSuite - ZATCA

Electronic E-Invoice integrated with ZATCA



Digital Signature

Mandatory and applicable for B2C e-invoices.



Archiving


Invoices can be archived electronically with their associated data for 6 years.



Fiscal Control

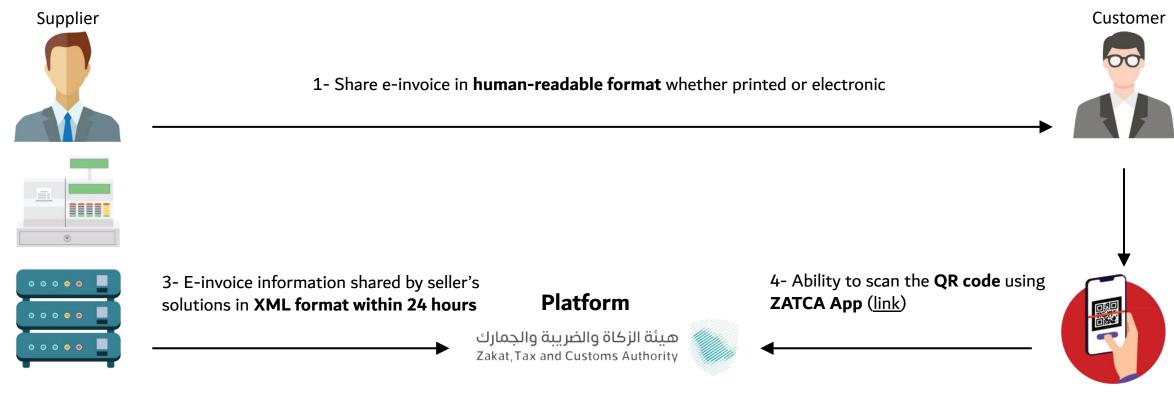
Universally Unique Identifier (UUID) generated and signed by the ZATCA portal is included.





Electronic E-Invoice for B2C – Business to Customer

The Seller is required to share the simplified tax invoice B2c Info with the buyer as well as Zatca within 24 hours of invoice issuance.

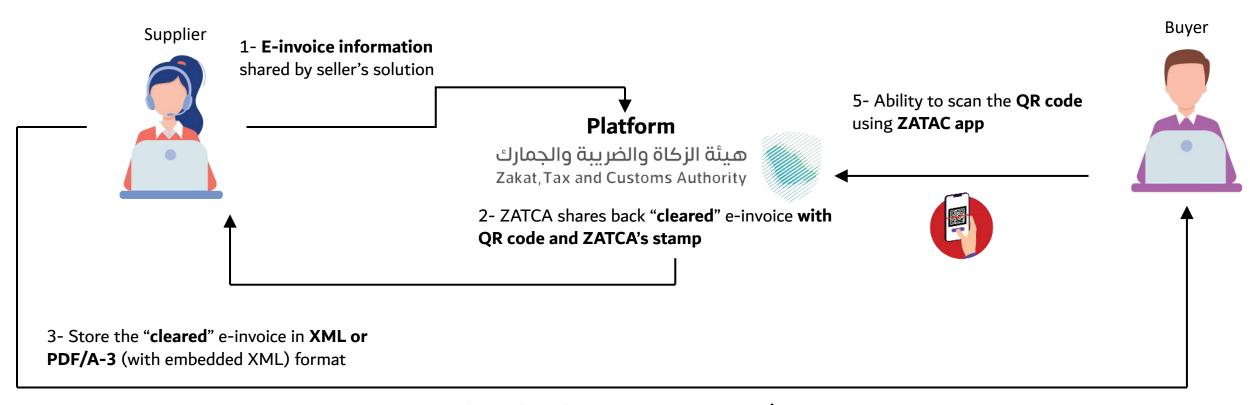


2- Store the e-invoice electronically in **XML** or **PDF/A-3** (with embedded XML) format



Electronic E-Invoice for B2B – Business to Business

The Seller is required to share the E-Invoice Info with Zatca for validation before sharing with Buyer.

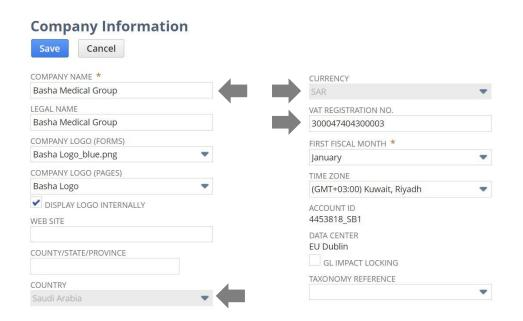


4- Share "cleared" e-invoice in XML or PDF/A-3 (with embedded XML) format



NetSuite ZATCA E-Invoice

How it Works?

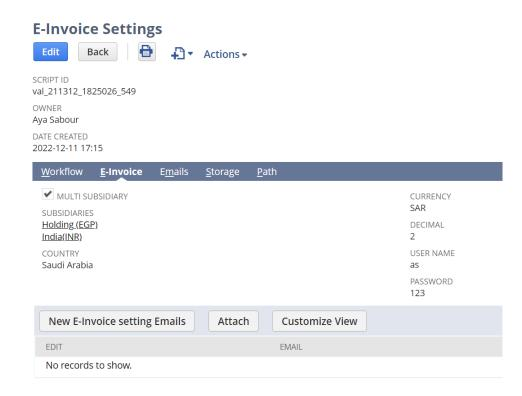


1. Setup Company Information

Adjust the important company information fields:

Company Name Country
Vat Registration Number Currency





2. E-Invoice Configuration

Invoice setting is the main root of the SuiteApp. It dynamically controls the information that'll guide the scripts to work on it.

NetSuite ZATCA E-Invoice

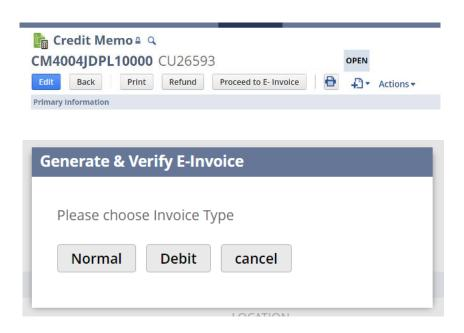
How it Works?



3. Add Customer Information

Adjust the important fields for the customers such as: Address. and Tax Reg Number

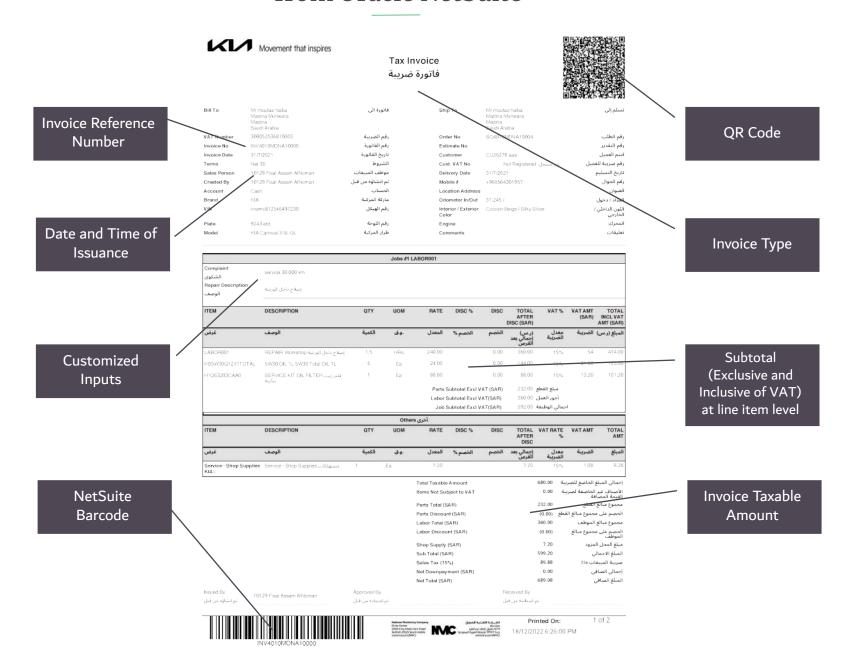




4. Generate and Verify E-Invoice

After Creating the customer details, you can now easily run the invoice and store it in your file cabinet.

Automated Zatca E-Invoice Printout from Oracle NetSuite





azdan